PE Knowledge Organiser	
Year 6 Autumn Term	**OAA**

Key Knowledge and Skills:

Skills for Outdoor Adventurous Activities (OAA)

- Listen to each other and make a quick group decision.
- Work as a team.
- Nominate someone in your group to take on the role of leader.
- This person is nominated to make the decision for your team and the rest of the group should follow their lead.

Solving problems as a team:



Boat Race

Pass the Parcel

Map Skills

Highlight North, East, South and West cardinal points on your maps. Ensure one of you holds the map and the teammate holds the record sheet. Keep track of where you are by placing a finger on the map. Communicate and share job roles.

Symbols and Maps

Symbols on a map help to us to understand where we are and enable us to identify objects or locations around us. These symbols are usually accompanied by a key which explain what the symbols represent.

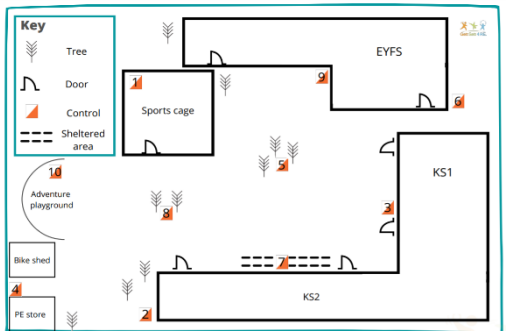

Key Vocabulary:

Vocabulary:	Definition:
Communication	How we send messages to people. For example, written, spoken, body-language.
Obstacle	Something that could be in your way.
Planning	To think of a strategy ahead of the activity.
Navigate	To find your way.
Orientate	Align your map with north.
Symbol	A drawing to represent something on a map.
Key	An inset that explains the symbols on a map.
Cardinal Points	The directions on a compass, north, east, south and west.

Find the route number on your map. Record the letter that corresponds on your control card.





Control card As you travel around the course, write your route number in the top line of boxes on the table below. As you collect the letter attached to each number write it in the box underneath that number.

Route numbers										
Letter										

Once you have collected all of the letters, rearrange them to discover the secret word and write it below.

Secret Word	F									